



Professor Peter D. Nellist UG Admissions Coordinator Department of Materials University of Oxford

## **MATERIALS 2024 UG ADMISSIONS EXERCISE – FEEDBACK LEAFLET**

### 1. Overview of the 2024 UG Admissions Exercise – M.Eng in Materials Science (MS)

In the 2024 exercise we received 224 applications. The majority of applicants were studying, or had completed, either A-levels, the IB or Scottish Highers.

In the present admissions exercise we seek to fill forty-one places for entry in October 2025.

122 candidates were short-listed for interview in December 2024 and subsequently forty-eight were offered places for entry in October 2024. One candidate applied for and was offered a deferred place for entry in October 2025.

All interviews were conducted by video-link.

107 of the 122 short-listed applicants are studying for, or had completed, A-levels; 18 of these candidates taking three subjects, the remaining 89 four or more subjects.

Considering only Maths, Physics and Chemistry, for this subset of 107 short-listed applicants the mean number of A\* grades (predicted or achieved) per candidate is 2.9, compared to 2.6 in 2023, 2.8 in 2022, 2.7 in 2021, 2.7 in 2020, 2.4 in 2019, 2.7 in 2018 and 2.3 in both 2017 & 2016.

43 candidates within the above subset of 107 were offered a place.

Considering only Maths, Physics and Chemistry, for these 43 offer-holders the mean number of A\* grades (predicted or achieved) per candidate is 3.0 compared to 2.7, 2.9, 2.8, 2.9, 2.8, 2.6 & 2.7 in 2023, 2022, 2021, 2020, 2019, 2018, 2017 & 2016 respectively.

2 of 21 candidates who are studying for, or had completed, the IB were offered a place.

#### 2. Statistics - Please note: These statistics fluctuate from year to year as a result of the relatively small sample sizes.

2024	By Gender <sup>1</sup>		By Type of School				
<b>MATERIALS UG</b>	Man	Woman	UK State	UK	Other <sup>2</sup>	Disadvantaged	TOTAL
ADMISSIONS			Maintained	Independent		group <sup>3</sup>	
Applications	145	77	58	43	123	25	224 <sup>4</sup>
Short-listed	82	40	40	20	62	23	122
Offers	31	17	22	12	15	10	49
Success <sup>5</sup> (%)	21	22	38	28	12	40	22

<sup>&</sup>lt;sup>1</sup> A small number of applicants either preferred not to state their gender or indicated they use another term. Owing to the small numbers and consequent risks of identifying individuals , separate data for these candidates are not provided.

<sup>&</sup>lt;sup>5</sup> Proportion of <u>applicants</u> in this category to whom a place was offered.

No. of candidates with 0 to 3 A* grades (predicted or actual) in Maths, Phys & Chem at A-level									
Group	No. taking A-level	Avg A* per candidate	0, 1 or 2 A* <sup>6</sup>	3 A*					
2024 offer holders (49)	43	2.95	3	40					
2023 offer holders (45)	35	2.69	10	25					
2022 offer holders (46)	39	2.87	4	35					
2021 offer holders (42)	34	2.79	6	28					
2020 offer holders (48)	39	2.82	7	32					
2019 offer holders (51)	42	2.57	16	26					
2018 offer holders (50)	43	2.74	10	33					
2017 offer holders (47)	37	2.51	13	24					

<sup>&</sup>lt;sup>6</sup> Owing to the small numbers, and consequent risk of identifying individuals, separate data for candidates with 0, 1 or 2 A\* grades are not provided

<sup>&</sup>lt;sup>2</sup> Primarily schools that are not in the UK.

<sup>&</sup>lt;sup>3</sup> UK candidates considered contextually to be most disadvantaged.

<sup>&</sup>lt;sup>4</sup> 14 of these applicants opted not to specify a preferred college. 1 applied for deferred places.

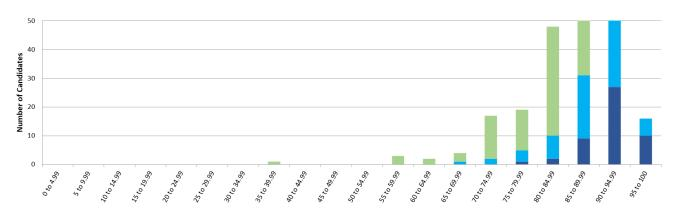
# 3. Distributions over candidates of Interview grades, Written Test scores (PAT), and UCAS-form-based grades

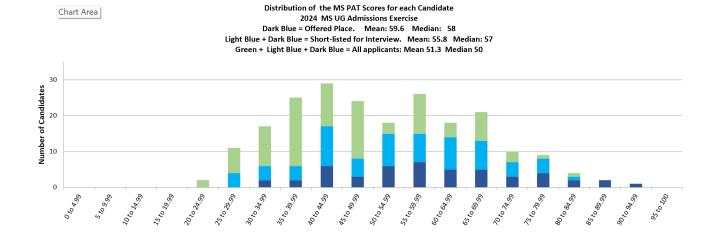
Distribution of the Means of the MS UCAS Grades (x10) for each Candidate 202X MS UG Admissions Exercise

Dark Blue = Offered Place. Mean: 90.6 Median: 92.5

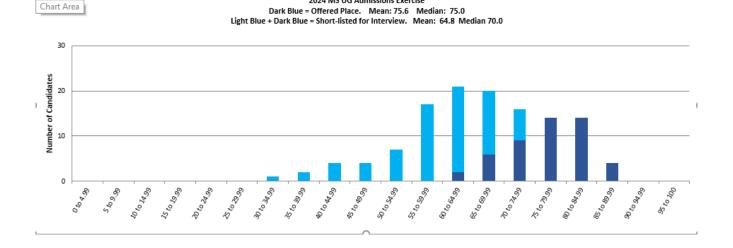
Light Blue + Dark Blue = Short-listed for Interview. Mean: 88.8 Median: 92.5

Green + Light blue + Dark blue = All applicants. Mean: 84.0 Median 90.0





Distribution of the Means of the two MS Interview Grades (x10) for each Candidate 2024 MS UG Admissions Exercise



#### 4. How we made our 2024 Decisions: Procedures for Short-listing, Final Decisions and Offer

By means of the procedures described below we seek to admit students of high academic merit and potential.

1. An average 'UCAS grade' on a scale of 0 to 10 is determined from the information on the UCAS forms. The grade takes into account all of the information available on the UCAS form including predicted and achieved exam results in GCSE, AS-level and A-level (or their equivalents), motivation, reference and contextual information, as outlined in our published 'Admissions Policy & Criteria'. Each applicant is graded independently by two Tutors, one from the applicant's first choice college and the other from a different college. If the two grades awarded to an applicant differ by ≤ 1 the average is recorded, if they differ by more than one the Materials Admissions Coordinator (AC) will grade the UCAS application and then act to reconcile the difference between the two Tutors' UCAS grades; often the reconciliation will result in the average UCAS grade being calculated as the mean of all three UCAS grades. The UCAS grades are determined independently of the PAT scores. For applicants who opt not to specify a college choice this first choice college is assigned randomly, so as to even out the number of first choice candidates per available place per college. To achieve the highest 'UCAS grades' of 8.5 to 10 a candidate would typically have: six or more A\* at GCSE; at least A\*A\*A\* or A\*A\*AA predicted at A-level³, including Maths (M) and Physics (P), and preferably Chemistry (C) too; with the A\* grades in M, P or C (or in Further Maths if C is not studied at A-level); and a strong or better, evidenced reference.

<sup>a</sup>Exceptions to these typical A-level scores could include candidates who are judged to present strong mitigating circumstances, relevant contextual data and/or an extremely strong reference.

- 2. A pre-interview grade is determined as follows: 0.8xAvg UCAS Grade + 0.02xPAT score. (Note: The UCAS grade is on a scale of 0-10, while the PAT score is on a scale of 0-100).
- 3. Short-listing decisions are made at a pre-interview meeting of the Tutors and AC. Informed by a list of applicants ranked according to the pre-interview grade, short-listing is carried out according to the criteria in our published 'Admissions Policy & Criteria'. The ranking list includes details of actual and predicted exam grades at GCSE, AS level and A-level (or equivalents), including grades identified by subject for the key subjects relevant to Materials (Maths, Physics, Chemistry and Further Maths). Typically the number of candidates invited for interview will be between two and three times the number of places available.
- 4. All shortlisted applicants are allocated interviews with Materials Tutors at two different colleges. One of these interviews is with the applicant's first choice college. The second Materials interview is with a college allocated by the AC according to an iterative algorithm that assigns applicants to the college with the greatest 'need', taking into account the pre-interview grades of the candidates and the distribution of candidates and grades between first-choice colleges compared to the number of places they have available.
- 5. Interview notes are made and the Tutors from each interviewing college award an interview grade and an overall grade (in each case using a scale of 0-10). The overall grade takes into account the full profile of information on the candidate; including interview performance, all of the information on the UCAS form, and the PAT score, as indicated in our published 'Admissions Policy & Criteria'. The average of the two overall grades leads to a final grade. Interview notes are recorded on a structured interview report form.
- 6. A final selection meeting is held, comprising Tutors from all seven colleges that offer the M.Eng in Materials Science degree programme and chaired by the AC, at which the Tutors declare the offers they wish to make. The meeting is provided with a concise profile of information for all interviewed candidates, including contextual data and mitigating circumstances. The candidates are discussed in order of rank based on the average overall grade, but it is recognised that this grade has an associated element of uncertainty and therefore the n available offers are not normally made simply to the first n candidates in the ranking; there is detailed discussion of the merits of those candidates defined by a fairly broad band either side of the nth ranked. When appropriate this discussion includes contextual information.
- 7. A standard minimum offer of A\*AA at GCE A-level, or an equivalent, to include Maths and Physics, with the A\* in one of Maths, Physics or Chemistry is set. Very occasionally a higher or lower offer may be set for particular candidates if agreed by the selection meeting.